



VHRF3-28 SERIES HIGH RELIABILITY COTS DC-DC CONVERTERS

Models Available

3 A output -40 °C to 100 °C Operation

1.0 DESCRIPTION

The VHRF3 series of COTS EMI filters is a cost effective solution use in defense, avionics and manufacturing industries. A wide input voltage range accommodates nominal 28 V inputs. The VHRF3 EMI filter is designed to filter the conducted emissions of multiple VHR series DC-DC converters up to its current rating, providing compliance to MIL-STD-461D-F for conducted emissions. A proven design heritage, no optoisolators and a rugged all metal package ensures long term reliability.

The VHRF3 series is intended non flight-critical solutions in military, avionics, unmanned systems as well as manufacturing equipment and controls. Testing is to JESD22, MIL-STD-810, and MIL-STD-883.

These converters are designed and manufactured in a facility certified to ISO9001, J-STD-001 and IPC-A-610.

This product may incorporate one or more of the following U.S. patents:

5,784,266 5,790,389 5,963,438 5,999,433 6,005,780 6,084,792 6,118,673



1.1 FEATURES

- High Reliability at Low Cost
- Up to 3.0 Amp Maximum Current
- Up to 75 W Output Power
- Wide Input Voltage Range: 0 to 50 Volts per MIL-STD-704 and MIL-STD-1275
- High Input Transient Voltage: 80 Volts for 1 sec per MIL-STD-704A
- 55 dB Minimum Attenuation at 500 kHz
- Wide Temperature Range, -40 °C to 100 °C
- Internally Conformal Coated
- Standard Six Sided Non-Hermetic Rugged Metal Package
- Meets MIL-STD-461D-F and EN55022 Conducted Emissions Requirements When Used With a VHR Series DC-DC Converter
- Meets Conducted Susceptibility Requirements of MIL-STD-461C, CS01 and CS02, and MIL-STD-461C-F

1.2 COMPLIANCE

- MIL-STD-1275
- MIL-STD-704
- Meets MIL-STD-461D-F and EN55022 when used with an appropriate VHR DC-DC Converter

1.3 PACKAGING

• Low-profile: 1.585" x 1.175" x 0.400"

• Max weight: 30 g

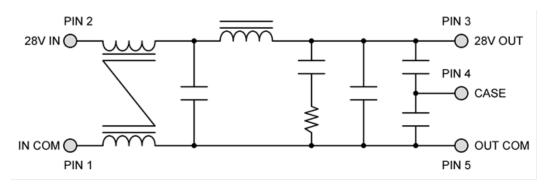
1.4 SIMILAR PRODUCTS AND ACCESSORIES

- DVMC28 4 A EMI filter for military/avionics applications
- VXRF5-28 5 A EMI filter for military/commercial applications
- VPTF3 3 A EMI filter for military/commercial applications
- EMI filters, Thermal Pads, Front-End Modules and Accessories

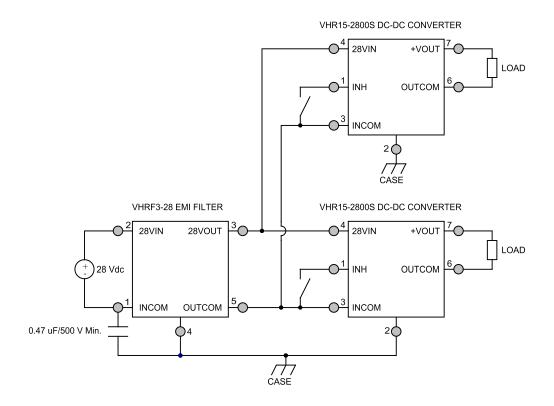


2.0 DESCRIPTION

2.1 BLOCK DIAGRAM



2.2 CONNECTION DIAGRAM





3

3.0 SPECIFICATIONS

3.1 ABSOLUTE MAXIMUM RATINGS

Absolute Maximum Ratings			
Input Voltage (Continuous)	50 V	Storage Temperature	-55 °C to 125 °C
Input Voltage (Transient, 1 second)	80 V	Lead Solder Temperature (10 seconds)	300 °C

3.2 PERFORMANCE SPECIFICATIONS

Tcase = -40 °C to 100 °C, Vin = +28 V \pm 5%, Full Load, Unless Otherwise Specified

			VHRF3-28	3	
Parameter	Conditions	Min	Тур	Max	Units
INPUT					
Voltage	Continuous	0	28	50	V
	Transient, 1 sec ²	-	-	80	V
OUTPUT STATIC					
Voltage		V _{ou}	$_{T} = V_{IN} - (I_{IN} x)$	R _{DC})	V
Current ¹		0	-	3	Α
Power ¹		0	-	75	W
GENERAL					
DC Resistance		-	-	250	mΩ
Power Dissipation ²		-	-	2.3	W
Noise Rejection	f = 500 kHz	55	-	-	dB
Capacitance	Any Pin to Case	10	-	30	nF
Isolation	Any Pin to Case, 500 VDC	100	-	-	ΜΩ
Weight		-	-	30	g
MTBF (MIL-HDBK-217F)	GM @ TC = 55 °C	-	1.67	-	MHr

Derate linearly to 0 at 110 °C Verified by qualification testing

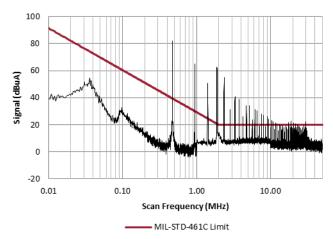


4

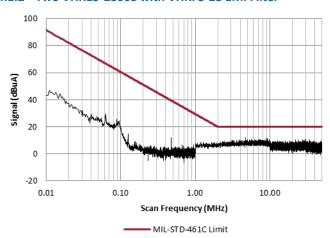
4.0 PERFORMANCE CURVES

Tcase = 25° C, Vin = +28 V ± 5%, Full Load, Unless Otherwise Specified

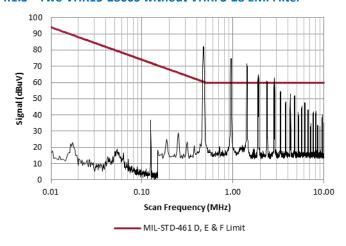
4.1.1 Two VHR15-2800S without VHRF3-28 EMI Filter



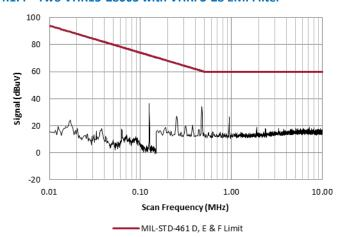
4.1.2 Two VHR15-2800S with VHRF3-28 EMI Filter



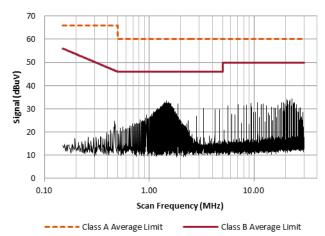
4.1.3 Two VHR15-2800S without VHRF3-28 EMI Filter



4.1.4 Two VHR15-2800S with VHRF3-28 EMI Filter



4.1.5 Two VHR15-2800S with VHRF3-28 EMI Filter

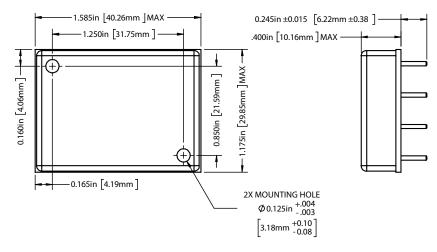


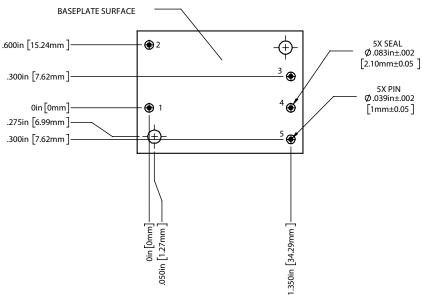
Note 1: Minimum 0.47 uF 500 V capacitor required as shown in Section 2.2 Note 2: Tcase = 25 °C, Vin = +24 V \pm 5%, Full Load



5.0 MECHANICAL OUTLINES AND PINOUT

Standard Metal Package:





- Case temperature is measured on the center of the baseplate surface.
- 2. Materials: Baseplate (Aluminum, conductive conversion coating); Cover (Nickel Plated); Pins (Copper, gold over nickel plating)
- 3. Mounting holes are not threaded. Recommended fastener is 4-40
- This Package is not hermetic. VPT offers a wide range of hermetic products. Please contact VPT for details if hermetic products are required.

Pin	Function	Pin	Function
1	INCOM	4	CASE
2	28VIN	5	OUTCOM
3	28VOUT		



6.0 PACKAGE PIN DESCRIPTION

Pin	Function	Description
1	INCOM	Input Return Connection
2	28VIN	Positive Input Voltage Connection
3	28VOUT	Positive Output Voltage Connection
4	CASE	Case Connection
5	OUTCOM	Output Return Connection

7.0 ENVIRONMENTAL SCREENING

Screening	Condition
Internal Visual	IPC-A-610, Class 3
Final Electrical	100% at 25 °C
External Visual	Internal Procedure

8.0 ORDERING INFORMATION

VHRF3	28
1	2

(1)	(2)	
Product	Nominal Input	
Series	Voltage	
VHRF3-	28	28 Volts

Please contact your sales representative or the VPT Inc. Sales Department for more information concerning additional environmental screening and testing, different input voltage, output voltage, power requirements, and source inspection.



9.0 CONTACT INFORMATION

To request a quotation or place orders please contact your sales representative or the VPT, Inc. Sales Department at:

Phone: (425) 353-3010 **Fax:** (425) 353-4030

E-mail: vptsales@vptpower.com

All information contained in this datasheet is believed to be accurate, however, no responsibility is assumed for possible errors or omissions. The products or specifications contained herein are subject to change without notice. VPT, its logo and tagline are registered trademarks in the U.S. Patent and Trademark Office.

10.0 ADDITIONAL INFORMATION

Visit the **VPT website** for additional technical resources, including:


Product Literature



Technical Video Labs



Application Notes and White Papers



Additional Products For <u>Avionics/Military</u>, <u>Hi-Temp</u>, <u>Hi-Rel COTS</u>, and <u>Space Applications</u>

